The Official Journal of the International Association for Landscape Ecology, Chapter Germany (IALE-D)

Landscape Online

International

Peer-Revie

Free-Acces

Online

Received: 26.03.2007 Received in revision: 07.05.2007 Accepted: 12.05.2007 Published: 29.06.2007



Holtmeier, F.-K. & G. Broll 2007. Treeline advance – driving processes and adverse factors. Landscape Online 1, 1-33. **DOI: 10.3097/LO.200701**

Treeline advance – driving processes and adverse factors

Friedrich-Karl Holtmeier^{1*} & Gabriele Broll²

- ¹ Institute of Landscape Ecology, University of Münster, Robert-Koch-Straße 26, D-48149 Münster, Germany, Email: fkholtmeier@arcor.de
- ² Division of Geo- and Agroecology, ISPA, University of Vechta, P.O. Box 1553, D-49364 Vechta, Germany, Email: gbroll@ispa.uni-vechta.de

* Corresponding author

Abstract

The general trend of climatically-driven treeline advance is modified by regional, local and temporal variations. Treelines will not advance in a closed front parallel to the shift of any isotherm to higher elevations and more northern latitudes. The effects of varying topography on site conditions and the after-effects of historical disturbances by natural and anthropogenic factors may override the effects of slightly higher average temperatures. Moreover, the varying treeline-forming species respond in different ways to a changing climate. Forest advance upwards and northwards primarily depends on successful regeneration and survival of young growth rather than on increasing growth rates of mature trees. Every assessment of treeline response to future climate change must consider the effects of local site conditions and feedbacks of increasing tree population in modulating the climatically-driven change. Treeline-shift will influence regional and local climates, pedogenesis, plant communities, animal populations and biodiversity as well as having a considerable effect on economic changes in primary production. A better understanding of the functional relationships between the many treeline-relevant factors and treeline dynamics can be achieved only by extensive research at different scales within different climatic regions supported by as many as possible experimental studies in the field together with laboratory and remote sensing techniques.

Keywords

Treeline pattern, treeline history, treeline dynamics, climate change, regeneration

1 Introduction

fter the major mid-Holocene treeline retreat (ca. 4000 - 5000 BP) it has been necessary to wait until the end of the "Little Ice Age" in the late 1800s to witness the initiation of migration of plants and shifts of climatic treeline to greater elevations and higher latitudes. This review concentrates first of all on the changes that have been observed in the altitudinal and polar treeline ecotones of the northern hemisphere during the favourable climatic period from the 1920s to the 1940s (1950s) and during the last three decades (Holtmeier 2003, there further references). Comparatively little information is available on treeline response to present climate changes in the southern hemisphere and in the tropics (Rundel et al. 1994; Villalba et al. 1997; Wardle & Coleman 1992; Cuevas 2000, 2002; Biondi 2001; Cullen et al. 2001; Bader 2007).

From a global view point, the increase of thermal deficiency with increasing altitude and latitude is the ultimate cause affecting tree physiological processes. From this it follows that regeneration and survival are also affected both directly and indirectly. Various other modifying factors such as wind, or late-lying winter snow pack, energy loss through snow melt, and evaporation also have to be considered. The limiting role of heat-deficiency is clearly reflected in the gradual decline of the treeline from its maximum altitudinal position in the subtropics towards the poles, and in tree stature decreasing towards the tree-limit. There are nevertheless exceptions as in some semi-arid or arid inland mountain areas and several oceanic subtropical islands low precipitation and limited plant available water during the growing season are likely to be controlling position and local pattern of treeline (e.g., Troll 1973; Horvat et al. 1974; Henning

1974; Wardle 1974; Höllermann 1978; Leuschner & Schulte 1991; Leuschner 1996; Brandes 2006). This global pattern is underlain by more or less great regional and local variations (cf. Arno 1984; Holtmeier 2003).

Altitudinal and polar treelines are conspicuous landscape boundaries. They usually occur as more or less wide ecotones characterized by specific ecological conditions that differ from those of the closed mountain and northern (subarctic) forests and alpine or northern tundra (Holtmeier 2003). Thus, treeline advance to higher elevation and a more northern position will bring about fundamental landscape changes in mountains and subarctic regions.

2 Present change at treeline

In the northern hemisphere, the climatically-driven advance of altitudinal and polar treelines is ubiquitous. The general trend, however, is being modified by more or less great regional, local and temporal variation as a result of the regionally varying magnitude of climate change and the role of the historical legacy of the landscape (climate, vegetation, soils, human use, etc.; e.g., Kearney & Luckman 1983; Kullman, 2000, 2005a, 2005c; Holtmeier 1985, 1993, 2003; Luckman & Kavanagh 1998; Lloyd et al. 2003; Lloyd & Fastie 2002; Dalen & Hofgaard 2005; Lloyd 2005; Gamache & Payette 2005). This is demonstrated in the following examples.

At the treeline along the east coast of the Hudson Bay, for example, recent warming has not been strong enough to allow establishment of trees until the 1990s (Lescop-Sinclair & Payette 1995). At the northern treeline in the Ennadai-Lake area (central Canada), no young growth became established until the late 1970s (Elliott 1979) while intense regeneration simultaneously

occurred at the treeline in Labrador (Elliott & Short 1979; Elliott-Fisk 1983). In the Churchill area (Hudson Bay, Manitoba), the tree population increased within the treeline ecotone while young growth did not become established at treeline until the end of the 1980s (Scott et al. 1987). In northern Québec, no young growth has occurred until recently. Probably, the amplitude and magnitude of recent warming has not been large enough to compensate at such extreme locations for what is left of the negative aftereffects of the "Little Ice Age" (Payette et al. 1989; Lescop-Sinclair & Payette 1995). Kullman (1990) reported a similar situation at a treeline on the Swedish Scandes, where since the early 1970s no regeneration had occurred until the late 1980s.



Figure 1: Organic layer and upper mineral top soil have been eroded by wind on this exposed site (327 m) on Koahppeloaivi in northernmost Finnish Lapland. Lack of moisture and nutrients prevent birch from invading this formerly forested site. Photograph taken by F.-K. Holtmeier, 21 August 2004

In some localities of the Swedish Scandes, great numbers of fast-growing 10-15 years old saplings of mountain birch, spruce and pine occur 400-500 m or even up to 700 m above the current tree limits (Kullman 2003, 2004, 2005a, 2005c). In the Handölan Valley (southern Swedish Scandes) Scots pine (*Pinus sylvestris*) population increased overall by 50% during a 32-year monitoring period

(1973-2005) despite having declined during the first decade. The consistent expansion that has taken place since the late 1980s more than compensates for the earlier decline. It appears that the exceptionally warm summers since 1997 and low mortality rates due to milder winters have been responsible for the improved establishment of pine seedlings (Kullman 2007). In other places, height growth of climatically-stunted trees in windexposed sites with little or even no snow in winter is still impeded, despite the generally warmer climate (cf. Holtmeier 2003, 2005a, 2005b; Kullman 2005b).

On the mountains in Finnish Lapland, where a general trend of treeline advance is obvious (e.g., Juntunen et al. 2002), regeneration and seedling establishment vary considerably among the localities. In some areas of northernmost Finnish Lapland, for example, Holocene forest decline was locally followed by severe soil erosion (Fig. 1). Wind-eroded soils poor in nutrients and characterized by low water-holding capacity prevent mountain birch from resettling formerly forested sites within the treeline ecotone and beyond the present tree limit. (e.g., Holtmeier et al. 2003; Holtmeier et al. 2004; Kullman 2005c; Anschlag 2006; Broll et al. submitted).

This contrasts with the general "rule" that bare mineral soil surfaces provide favourable seed beds for wind-mediated tree seeds (e.g., larch, birch: e.g., Holtmeier 1967a, 1967b; Kinnaird 1974; Löffler et al. 2004), mainly because competition with dwarf shrubs or grass vegetation is absent or reduced (see also Kallio & Lehtonen 1973; Hobbie & Chapin III 1998). Overgrazing by reindeer, however, appears to be the most harmful factor for birch seedlings.

On the fells in western central Finnish Lapland, Scots pine seedlings (*Pinus sylvestris*) became established at great numbers in the treeline ecotone during the favourable period from the 1920s to the 1940s (cf. Hus-

tich 1937, 1942, 1958; Blüthgen 1942; Holtmeier 1974; Holtmeier et al. 1996; Holtmeier et al. 2003), while comparatively few pines occurred in and above the birch-treeline ecotone on the fells in the northernmost part of Finland during the same period of time. It is probable that climatic conditions were less favourable than on the more southern fells (Autio & Colpaert 2005). Thus, current pine advance into the birchtreeline ecotone and alpine tundra on the northern fells (Fig. 2) may be attributed to recent environmental change, which also initiated intensive regeneration on Pallastunturi (south-western Finnish Lapland). In this area, the number of seedlings has increased again since the 1970s, particularly since the mid-1980s until the end of the 20th century (Holtmeier et al. 1996; Tasanen et al. 1998; Holtmeier et al. 2003; Holtmeier 2005b).

In Norway, regional differences in treeline response to climate warming are apparent. Stable or advancing treelines are common in the southernmost and probably in the middle regions while treeline is declining in the north (Dalen & Hofgaard 2005).

In New Zealand, recent, continuous establishment of seedlings in the Nothofagus menziesii treeline forests has not occurred nor has there been any upslope treeline movement. Recruitment continues to be as episodic as ever. Very likely, the absence of the natural disturbances that would create canopy openings is the main factor preventing seedling establishment (Cullen et al. 2001). In northern Patagonia, Nothofagus pumilio has not successfully regenerated at the treeline although the temperature has risen since 1970 (Daniels 2000). Regeneration failed probably because of moisture deficiency. This means that tree establishment above the present forest would only be possible if warming coincided with canopy disturbance (New Zealand) or favourable moisture conditions (Patagonia).

In the Spanish Pyrenees, warm springs and wet summers enhanced pine regeneration (*Pinus uncinata*) within the treeline ecotone between 1955 and 1975. However, the tree limit did not advance (Camarero & Gutiérrez 2000).

Regional, local and temporal variations may also be a consequence of the different response of tree species to changing climate. On Beartooth Plateau (Montana/Wyoming), for example, seedlings of whitebark pine (Pinus albicaulis) have originated from seed caches of the Clark's nutcracker (Nucifraga columbiana) during the last decade. By contrast, seedlings of Engelmann spruce (Picea engelmannii) and subalpine fir (Abies lasiocarpa) are almost absent (Mellmann-Brown 2002, 2005).



Figure 2: Young Scots pine (*Pinus sylvestris*) which became established at an altitude of 225 m in the birch treeline ecotone on Staloskaidi in northernmost Finnish Lapland during the late 1980s. The pine, which is still protected from winter-injury by the snow cover and by the dwarfshrubs, shows undisturbed vertical growth. Since 1998 height growth has accelerated. Photograph taken by F.-K. Holtmeier, 8. August 1999.

In the Colorado Front Range, Engelmann spruce is being more successful in invading treeless terrain at high elevation than is subalpine fir (Holtmeier 1999).

On Pallastunturi (see above), spruce seedlings (*Picea abies*) prevail and pine seedlings (*Pinus sylvestris*) are common. The number of birch seedlings (*Betula pubescens* ssp. czerepanovii), however, abruptly declines within a few meters distance from the seed trees growing in the upper orchard-like birch stands (Tab. 1; Holtmeier et al. 2003).

Probably, the after-effects of landscape and site history are the most important agents shaping the present treeline. Primary and secondary succession (after disturbances), competition, natural and man-caused forest fires, heavy wind storms, extremely snowrich winters or winters almost without snow, droughts, mass outbreaks of leaf-eating insects, and other extreme events often have a lasting impact. In the central Norwegian mountains (Møre and Romsdal County), for example, present plant species composition and distribution pattern of the plant communities in the treeline ecotone and lower Alpine is strongly related to environmental conditions "inherited" from the former forest, which has retreated steadily during the Holocene (Hofgaard & Wilmann 2002).

The decline of the natural climatic treeline in the European Alps after the postglacial optimum was considerably accelerated by human impact such as pastoral use, mining, saltworks, charcoal production, etc., particularly during the Middle Ages (Fig. 3). Modern changes in economic structure have resulted in invasion of abandoned alpine pastures by trees. However, seedlings and young growth are being more affected by injurious climatic and biotic (snow fungi infection) influences than might be expected due to the anthropogenically caused low position of the present forest limit (cf. Fig. 3; see also Holtmeier 1967a, 1967b, 1974, 2003; Stützer 2000).

Moreover, gradually closing plant cover influences invading tree species differently. European larch (Larix decidua), a typical pioneer species on unvegetated or exposed mineral soils, is less successful than zoochorous Swiss stone pine (Pinus cembra) in resettling abandoned alpine pastures once a dense grass and dwarfshrub cover has developed (see also Holtmeier 1967a, 1967b, 1995b: Müterthies 2002). Grass cover also prevents prostrate mountain pine (Pinus mugo) from invading abandoned subalpine pastures in some areas of the northern limestone Alps. On the other hand, mountain pine is likely to invade rapidly alpine grassland at and above the present tree limit where competition with other vegetation is reduced (Dullinger et al. 2003, 2004). Competition with dense dwarfshrub vegetation seems to be impeding mountain birch establishment also at the treeline in Vågå upland (southern central Norway; Löffler et al. 2004).

"Relic treelines" that became established at relatively high altitude under a warmer than the present climate, as on many ranges of the Rocky Mountains (Ives 1973, 1978; Ives

Table 1: Percentage of tree seedlings in altitudinal transects of Pallastunturi *)

	Palkaskero	Palkaskero	Palkaskero	Pyhäkero transect	
Tree species [%]	Transect 1	Transect 2	Transect 3	up to 550 m	550 m - 745 m
	n = 52	n = 84	n = 83	n = 37	n = 15
Norway spruce	77	70	70	30	67
Scots pine	17	25	21	20	27
Mountain birch	6	5	9	50	6

^{*)} Data from Holtmeier et al. 2003

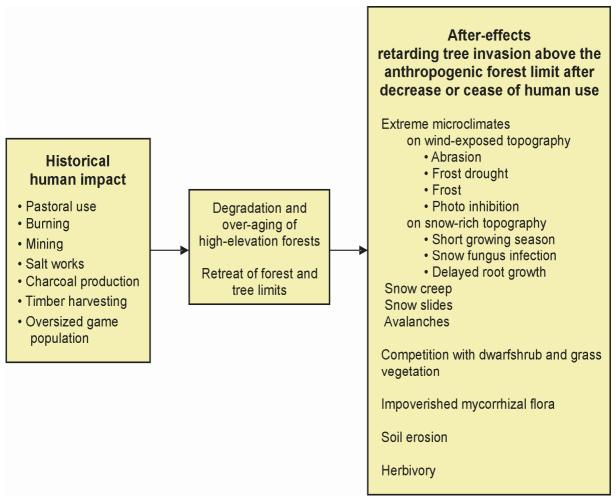


Figure 3: Historical human impact and effects on treeline dynamics, Central Alps.

& Hansen-Bristow 1983; Holtmeier 1985, 2003), for example, were characterized by increasing tree population within the treeline ecotone (Fig. 4) rather than by the establishment of seedlings above the upper limit of the climatically stunted trees ("krummholz"). A similar situation has been reported from the subarctic altitudinal treeline of northwestern Canada (Szeicz & MacDonald 1995). More recently, however, and locally increasing numbers of tree seedlings can also be found beyond the tree limit (Fig. 5).

In many treeline ecotones, accelerated height growth of hitherto suppressed, low-growing trees (e.g., mat- or table-growth) rather than recent establishment of young growth beyond the existing tree limit indicates environmental change. Many of these formerly suppressed trees now exceed the minimum height considered to be a criterion for a "tree" (e.g., Kullman 1987, 2000, 2002, 2005a, 2005b, 2005d; Lavoie & Payette 1992; Lescop-Sinclair & Payette 1995; Kjällgren & Kullman 1998; Tasanen et al. 1998; Gamache & Payette 2004, 2005; Vallé & Payette 2004). In other places, extreme events such as drought or severe frosts during the growing season have locally caused setbacks to tree development (Fig. 6).

In many mountain regions the treeline has not advanced or advances less than expected during recent decades in relation to the extent of climatic warming (e.g. Holtmeier 2003; Wardle & Coleman 1992; Lloyd & Graumlich 1997; MacDonald et al. 1998; Peterson 1998; Tasanen et al. 1998; Cullen et



Figure 4: Seedlings of Engelmann spruce (*Picea engelmannii*) and subalpine fir (*Abies lasiocarpa*) invading a swale (3373m) within the treeline ecotone of the Blue Lake Valley, Colorado Front Range. The swale was treeless in the early 1970s. Photograph taken by J. B. Benedict, 27 July 2006.

al. 2001; Holtmeier et al. 2003; Holtmeier & Broll 2005; Mazeda 2005). Lack of current change, however, may be an after-effect of a fast local response in the past (e.g., Butler et al. 1998; Malanson 2001).

Insufficient carbon gain has long been considered to be the factor setting an absolute limit to high-elevation tree growth (see Tranquillini 1979 and Holtmeier 2003 for further references). Thus, increasing CO2 is expected to trigger altitudinal advance of treeline (e.g., Walsh et al. 1992). However, there has been no evidence of significant correlation of enriched CO2 and tree growth at treeline, thus far. Other factors seem to override the effects of increased CO₂. For example, increased diameter growth that has occurred in bristlecone pines (Pinus longaeva) in the treeline ecotone on the White Mountains (California) and limber pine (Pinus flexilis) on Mt. Washington (Nevada) (LaMarche & Mooney 1972; LaMarche et al. 1984) since the middle of the 19th century must be ascribed to increased precipitation rather than



Figure 5: Young Engelmann spruce (*Picea engelmannii*) invading the alpine tundra on a south-exposed slope on Ida Ridge (Rocky Mountain National Park, Colorado). The highest new colonist is at an altitude of 3612 m. Photograph taken by J. B. Benedict 28, July 2006.

to enriched CO₂ and/or higher temperatures (Stockton 1984). Diameter growth of subalpine trees in the Cascades remained unaffected by increased CO2 and declined since the favourable 1940s, following the regional of temperature (Graumlich Brubaker 1986; Graumlich et al. 1989). In the southern Sierra Nevada, last year's precipitation and current summer temperature have been completely overriding the effects of CO₂-fertilization (Graumlich 1991). This supports the hypothesis of Körner (2003) that continuing increase in atmospheric CO₂ is unlikely to enhance tree growth and treeline advance on a global scale. The abundance of such conflicting research results ensures that discussion on this is likely to continue (e.g., Smith et al. 2003; Johnson et al. 2004).

Altogether, the present conditions within the treeline ecotones can be explained only in view of the historical disturbances by natural and anthropogenic factors (cf. Fig. 3; see also Fig. 14). The current climate often has



Figure 6: Severe winter injury to a clonal conifer group (*Picea engelmannii* and *Abies lasiocarpa*) near Devil's Thumb at an altitude of 3420 m (Colorado Front Range). The damage which is reflected in the discoloured, reddish needles and shoots (see arrow) was very likely caused or predetermined by an extreme frost in September 1995. The basal part of the trees, which is protected by the winter snow pack, was not affected. The damage will have a lasting effect on future growth of these trees. Photograph taken by J. B. Benedict, 6 August 1996.

only a modulating effect. Past natural and anthropogenic disturbances have produced a spatial-temporal mosaic of patches at different successional stages. In many areas, they are the factors responsible for resilience of present treeless areas within the present treeline ecotone to invasion by trees in face of a warming climate.

3 Expected change at treeline

The relationship of the altitudinal or latitudinal positions of the treeline to the future thermal conditions is currently of great interest, both from a global viewpoint as well as for regional and local concerns. However, predicting the future treeline is problematic and often imponderable. Thus,

projecting the present relation of treeline and a certain isotherm considered to be the tree-growth limiting factor into a warmer future may be misleading as in many places the present position of treeline is not in balance with the current climate. This holds particularly true for the altitudinal treeline in the high mountains of Eurasia, many of them being settled throughout history (Holtmeier 2003, further references therein). Another reason is the inertia of trees that became established some hundred years ago (Fig. 7; see also Fig. 6) under different climatic conditions from those that prevail at present climate (e.g., Larsen 1965; LaMarche & Mooney 1967; LaMarche 1969; Tolmachev 1970; LaMarche & Mooney 1972; Ives 1973; Krebs 1973; LaMarche 1973; Nichols 1976; LaMarche 1977; Ives 1978; Elliott 1979; Payette & Gagnon 1979; Larsen 1980; Hansen-Bristow 1981; Légère & Payette 1981; Ives & Hansen-Bristow 1983; Holtmeier 1985, 1986; Larsen 1989; Brunstein & Yamaguchi 1992; Payette & Morneau 1993; Kullman 2000). Moreover, we are used to basing "predictions" of treeline on our knowledge of past and current treeline dynamics which brings in additional problems. We have to be aware that we do not really know whether the present interrelationships of temperature and the many other tree-growth influencing factors and their relative effectiveness will be the same in a warmer climate (see also Giorgi & Hewitson 2001; Holtmeier 2003; Holtmeier & Broll 2005). Furthermore, it is still an open question which effects will result from a delayed response of treeline to a rapid climatic change. Thus, the following "predictions" are speculative.

The linkages between tree-cover and permafrost, for example, will be different. In subarctic lowlands such as the Hudson Bay area and western Siberia increasing paludification, as a consequence of the warming climate and melting permafrost, is likely to cause a southward retreat of the boreal forest (e.g., Crawford 1978, 2005; Crawford et al. 2003). In high mountains such as the



Figure 7: Bristlecone pine (*Pinus aristata*) on Kingston Peak (Colorado Front Range) at an altitude of about 3360 m. This extremely wind-shaped pine became established more than 1000 years ago. Its physiognomy has not changed very much in course of time. Seedlings did not become established at this site. Photograph taken by F.-K. Holtmeier, 2 August 1987.

Alps, melting of local permafrost at high elevations will result in destabilization of steep mountain slopes, thus increasing erosion of potential forest sites (Fig. 8; Burga & Perret 2001; see also Harris 2005). At more wetsnow conditions (usually in spring and in maritime regions) snow fungi infection might increase and reduce survival of seedlings and young growth of evergreen conifers (Holtmeier 2005a, 2005b), whereas in a warmer and drier climate, earlier snow melt will reduce the risk of snow fungus infections.

Nevertheless, earlier snow melt will expose seedling and saplings to late frost and drought. The effects of soil permeability, for example, may also be different in dry regions compared to humid regions (Holtmeier & Broll 2005). In dry climates, high permeability may result in moisture stress to seedlings

and saplings. In humid climates, high permeability is likely to improve aeration of the rooting zone. Moreover, factors and processes at one scale may not be as important at another scale (Turner 1989; Holtmeier & Broll 2005). Insufficient soil moisture and nutrient supply, for example, which may affect seedling establishment at the local scale will be less important in a global view of the factors controlling treeline dynamics.

Because the effects of varying topography on site conditions may locally override the effects of slightly higher average temperatures treelines will usually not advance in a closed front parallel to the shift of any isotherm. Exposure to solar radiation, wind velocities and directions, as well as snow distribution pattern and resultant effects (e.g. length of the growing season, snow fungus infection of evergreen conifers, mechanical

damage to trees) will be playing an important role in this respect (e.g., Holtmeier 2003, 2005a; Kullman 2005b). Likewise, soils, soil temperature, soil moisture and mineralization will all play a role. By their physiological and mechanical effects permanent strong winds may suppress tree growth or produce dwarfed growth forms that may assume upright growth if climate will become more favourable (Fig. 9). A deteriorating climate may cause dieback again (cf. Fig. 6).

Moreover, treeline response to changing climate will vary with tree species and type of treeline (e.g., Luckman & Kavanagh 1998; Holtmeier 2003; Holtmeier & Broll 2005). Treeline type depends on topography, tree species represented, and on history of land-scape, climate and vegetation. In a warmer future, Engelmann spruce or subalpine fir (Rocky Mountains), for example, that have

reproduced mainly by layering in the past are likely to regenerate preferentially by seedlings. This may have a sustainable effect on treeline dynamics.

In the long-term perspective, local topography is the only relatively constant factor in the treeline environment that will not be affected by climate change. In mountainous regions, topography may be highly variable over relatively short distances. Topography on steep mountain slopes differs from topography of a glacially moulded valley, a gently rolling uplifted land surface or a smoothly sculptured subarctic peneplain (Holtmeier 2003; Holtmeier & Broll 2005). Treelines on a rolling peneplain (e.g., Gamache & Payette 2004, 2005) will respond in a different way to a warming climate than will treelines on rugged mountain topography. In many steep-sided high mountain val-



Figure 8: View of the mountain slopes above Pontresina village (Upper Engadine, Switzerland). The arrow indicates an area of melting permafrost in a glacial cirque (2800 m). Permafrost melt is likely to trigger a disastrous outburst of block-debris and mud that would destroy the present forests and impede climatically-driven forest advance for a long time. Photograph taken by F.-K. Holtmeier, February 1969.



Figure 9: Wind-shaped limber pines (*Pinus flexilis* on a wind-swept saddle (3450 m) in the treeline ecotone on Wheeler Peak (Nevada). Improving climatic conditions have allowed some terminal leaders to develop into erect stems. Photograph taken by F.-K. Holtmeier, 30 July 1994.

leys, high avalanche activity (cf. Fig. 8), mass wasting, instable slope debris and fragmented or missing soil cover prevent forest from reaching its possible thermal altitudinal limit (Fig. 10) while those factors do not occur on flat or gently sloping topography.

Moreover, treelines will respond to rising temperatures mainly with gradual infilling of the gaps between the existing trees and tree groups and, to a lesser extend, with the establishment of trees in places above the present tree limit (cf. Figs. 4 and 5). Even under continued favourable climatic conditions the altitudinal and polar shift of the treeline may lag behind climate change by decades or even centuries (Holtmeier 1985, 1986, 2003; Davis 1986; Woodward 1998; Noble 1993; Hofgaard & Wilmann 2002; Lloyd 2005). Inter-annual and inter-decadal climate variability causing abrupt and reversible effects have played and will play an important role as may

be hypothesized in respect of recent treeline history (e.g., Bugmann & Pfister 2000; Müterthies 2002; Millar et al. 2004). Treelines influenced by pastoral use for centuries will respond to a warming climate in a different way than undisturbed treelines. Abandoned pasture areas above the man-caused forest limit will continue to be rapidly invaded by trees. However, establishment and survival of seedlings may be hampered more by negative effects of microclimates resulting from the historical removal of the highelevation forests than should be expected at the low level of the present forest limit (cf. Fig 3). Severe microclimates are more likely than global warming to control treeline dynamics at a local level, at least in the next future. In the long-term, however, increasing tree populations may have a mitigating effect.

Forest advance to higher elevations and more northern latitudes does not and will in general not depend on increasing growth rates of mature trees and change in growth form from "krummholz" to erect stems (cf. Fig. 9) but on successful regeneration and survival of young growth (Holtmeier 1993; Smith et al. 2003). The survival rate of seedlings has been generally low in the treeline environment during the first years after germination (e.g., Cui & Smith 1991; Mellmann-Brown 2002). However, this may change in a warmer climate. Generally, the regeneration process is positively correlated to favourable thermal conditions of several sequential years (Fig. 11). Warmer summers are likely to favour production of viable seeds, seedling establishment and thereby tree recruitment in the present treeline ecotone provided that other factors do not interfere. Such factors will include drought, late melting snow pack and infection by snow blight or the brown snow felt fungus (Tab. 2). Their adverse effects may usually not be

compensated by a slightly warmer environment (see also Henttonen et al. 1986; Holtmeier 1993; Almquist et al. 1998; Holtmeier et al. 2003; Holtmeier & Broll 2005; Juntunen & Neuvonen 2006).

On rapidly draining substrates, soil moisture supply for seedlings and young growth may become the critical factor, particularly in dry continental climates. Late-lying snow, as a result of increased precipitation (higher vapour pressure at warmer air temperatures), may prevent new tree generations in maritime regions (cf. Holtmeier et al. 2003). Under warmer climatic conditions more wet snow is likely that will increase the risk of snow fungus infection in the evergreen conifers (cf. Tab. 2). On the other hand, at welldrained sites with late-melting snow, plant growth will start with comparatively rapidly rising temperatures, which means that the quality (warmth and moisture) rather than the length of the snow-free period will control seedling establishment and growth (cf.



Figure 10: Unstable block debris prevents treeline advance on the steep south-facing slopes of Mt Tukuhnikivatz (3805 m) (La Sal Mountains, Utah). Photograph taken by F.-K. Holtmeier, 21 July 1994.

Treeline advance ... 1 / 2007

Walker et al. 1999; Weih 2000; Karlsson & Weih 2001). Although milder winters are likely to reduce mortality in seedlings and saplings (e.g., Kullman 2007) they will also bring about an increase of freeze-thaw temperature regimes that may prove extremely dangerous for plants that are not completely covered with snow (e.g., Skre 1988; Gross et al. 1991; Perkins et al. 1991). Dehardening of exposed needles and shoots during warm intervals in the winter weather will increase frost damage.

Treeline advancing to greater altitude will bring about exposure to a much windier environment. As a result, frost drought, deflation and damage caused directly to the trees by strong winds, such as abrasion by snow, ice and sand particles, as well as frost drought are likely to increase as long as tree population is too small to enhance snow accumulation (e.g., Holtmeier 1974, 1985; Dahms 1992; Holtmeier 2003, Holtmeier et al. 2004; Seppälä 2004; Holtmeier 2005a; Kullman 2005b). In the most exposed locations of the treeline ecotone and above, seedling establishment and survival will profit from shelter provided by geomorphic features, i.e. the leeward sides of boulders, solifluction terraces or low ridges, for example (cf. Holtmeier 2003; Resler et al. 2005; Resler 2006). The physiological and mechanical effects of strong winds will prevent the most exposed trees from developing "normal" growth. The advanced tree individuals will reach "tree size" only if they can survive after being decoupled from the relatively warm microenvironment near the ground (Wegener 1923; Holtmeier 1974; Wardle 1974; Dahl 1986; Wilson et al. 1987; Grace 1988, 1989). This will probably change with increasing tree population densities (e.g., Germino & Smith 1999; Germino et al. 2002; Smith et al. 2003; Johnson et al. 2004; see also Fig. 14).

Although continued warming is likely to be followed by an altitudinal and latitudinal

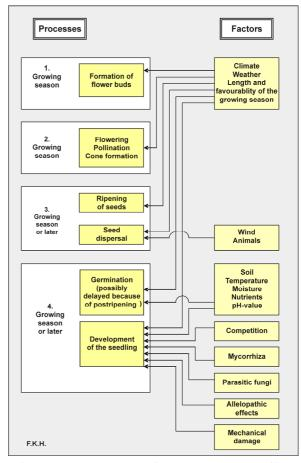


Figure 11: Factors and processes controlling seed-based regeneration at treeline (modified from Holtmeier 1993)

treeline advance extreme events such as drought or severe frosts during the growing season, insect mass outbreaks, and wildfires may cause local setbacks to tree development as has repeatedly happened in the past (cf. Table 2 and Figs. 3, 6). Extreme events, however, and their relative importance for treeline change cannot be predicted. In addition, the after-effects of landscape and site history (see also Halloy 1989) will have unpredictable effects on treeline dynamics in the future. There is no good reason to expect that regional variations in treeline response to the changing climate will be smaller in the future than they were in the past.

The consequences of climate warming for altitudinal treeline on tropical mountains have

Table 2: Factors influencing tree establishment within the treeline ecotone and beyond the present tree limit.

tree limit.	Beneficial factors		
Adverse factors Increase of cold and short growing seasons			
 increase of cold and short growing seasons impeding photosynthetic performance and development of cold resistance Extremely snow-rich winters (may impede tree 	 Increase of warm and long growing seasons improving photosynthetic performance and development of cold resistance Snow cover deep enough to provide seedlings and 		
establishment, particularly in maritime climates)	sapling with shelter from climatic injuries and her- bivores during winter		
 Winters with little snow (may cause set-backs to seedlings and saplings, mainly in continental climates) 			
 Drought (may cause setbacks to seedling establishment, mainly in continental climates) 			
 Paludification, waterlogging (on flat topogra- phy, in depressions and in the active layer) 	 Balanced soil moisture conditions, sufficient soil moisture supply 		
 Frequent high wind velocities causing physiological and mechanical stress 	 Low to moderate wind velocities 		
■ Late and early frosts	■ Frost-free growing seasons		
 Avalanches, snow slides, snow creep 	 No destructive snow movements 		
 Land slides (e.g., triggered by thawing perma- frost) 	■ Stable substrate		
■ Lack of viable seeds	■ Sufficient viable seeds		
■ Lack of seed beds suitable for germination	 Seed beds suitable for germination 		
■ Reproduction mainly by layering	■ Large numbers of viable seedlings		
 Strong competition of seedlings and saplings with grassland and dwarfshrub vegetation, allelopathic effects High seedling and sapling mortality 	 No or little competition of seedlings and saplings with non-arborescent vegetation for light, nutrients, and moisture High seedling and sapling survival rates 		
Overgrazing (wild-living ungulates)	 Facilitation of seedling establishment and survival by increasing tree population (reduced sky expo- sure and wind velocities) No or moderate grazing (wild-living ungulates) 		
3	5 · · · · · · · · · · · · · · · · · · ·		
 Insufficient adaptability of the tree species to the changing environment Intense pastoral use 	High adaptability of the trees species to the changing environmentNor or moderate pastoral use		
■ Pathogenic insects and fungi, diseases	 No or little disturbance by pathogenic insects and fungi, no diseases 		
• Severe wildfires	No wildfires		
 Nutrient deficiency 	 Unlimited nutrient supply 		
Over-aging of trees	 Recovery of hitherto suppressed mat and table trees by releasing vertical leaders 		

almost not been considered so far. More frequent and persistent droughts might affect treeline more than would the rise of average air temperature (Rundel et al. 1994). Anyway, this is pure speculation, in particular as geoecological paradigms developed from studies on treelines outside the tropics are unlikely to be of any value for understanding treeline on tropical mountains (Biondi 2001). However, there are good reasons to expect regional variation also in tropical treeline response to changing climate. These include natural factors, tree species represented, past and current anthropogenic influences as well as treeline history. In the Ecuadorian Andes, for example, and also in other tropical mountains, the altitudinal treelines are usually located below the present potential climatic limit of tree growth. They have not kept up with climatic change during the Holocene for several reasons. Besides human impact (mainly pastoral use and fires), insufficient tolerance of tree seedlings to excessive solar radiation appears to be the most important adverse factor. High diurnal radiation loads combined with low night temperatures causing photoinhibition may impede seedlings from becoming established above the usually abrupt forest limits (Bader 2007).

4 Possible consequences of treeline advance

The feedbacks from advancing treelines and the influence of changing treelines on spatial structures will probably be as important as the effects of climatic warming itself. Tree line shift will influence regional and local climates, pedogenesis, mineralization, plant assemblages and animal populations as well as biodiversity (e.g., Haag & Bliss 1974; Holtmeier 1979, Stugren & Popovici 1991; Chapin et al. 2000; Sala et al. 2000; IPCC 2001; Callaghan et al. 2002a; Callaghan et al. 2002b; Bruun & Moen 2003;

Holtmeier 2003; Sjögersten & Wookey 2005; Holtmeier & Broll 2006; Broll et al. submitted). Fragmentation of alpine vegetation and tundra for example, by advancing treeline will increase the risk of species extinction (Moen et al. 2004).

Advance of the altitudinal and northern treeline will also influence human occupation of the forest-tundra transition zone (e.g., Mattson 1995; Vlassova 2002) or in high-mountain valleys (Holtmeier 1973, 1989, 2003). In high mountains, an altitudinal advance of forest would have a stabilizing effect on the snow in what at present are almost treeless avalanche-prone areas. A higher treeline position would improve the protective function of high-elevation forest (avalanches, erosion debris flows, etc.) and thus increase safety for the people living in the mountain valleys. As a consequence of northward shift of the polar treeline (boreal/ subarctic forest) considerable economic changes in primary production, for example, may be expected (e.g., IPCC 2001). It seems unlikely, however, that commercial timber production will take place in and beyond the present treeline ecotone in the foreseeable future as predicted by ACIA (2004). Infilling of the treeline ecotone will lag behind climatic change. Consequently, the trees that will become established beyond the present tree limit are likely to grow at too slow a rate for the production of commercial timber.

A northward expansion of the boreal forest of possibly hundreds of kilometres into the tundra will regionally reduce the albedo and increase the roughness of the land surface (e.g., Oke 1987; Bonan et al. 1992; Foley et al. 1994). The release of sensible heat from the low albedo areas to the lower atmosphere is likely to result in a more northern preferred position of the Arctic front along the future polar forest boundary (Pielke & Vidale 1995; Betts & Ball 1997; Harding et al. 2002), which is in direct contrast with previous hypotheses (e.g., Bryson 1966;

Krebs & Barry 1970; Larsen 1971). A comparable significant and large-scale heating-effect from mountain forest advancing to higher elevations cannot be expected, as on steep mountain slopes the increase of the forested area will be relatively small compared with rolling northern peneplains. An advancing northern treeline will also have important implications for the global carbon cycle as the terrestrial carbon sink will probably increase (Grace et al. 2002). However, warming due to decreasing albedo might compensate for higher carbon storage and would thus have an opposite effect (Bachelet & Neilson 2000; ACIA 2004).

Increasing tree populations will bring about deeper winter snow pack. Consequently, snow cover will last longer in the treeline ecotone than in the wind-swept Alpine and in the open tundra (Fig. 12) (Hare 1971; Holtmeier 1978, Hiltunen 1980; Holtmeier 1993; Walsh et al. 1994; Holtmeier 1996; Hiemstra et al. 2002; Holtmeier 2003; Geddes et al. 2005; Holtmeier 2005a). In the treeline ecotone, snow accumulation will also be greater than under dense forest canopies. The greater depth of the snow will increase its insulating properties and snowmelt runoff but decrease the length of the growing season (Fig. 13; see also Liston et al. 2002, therein further references). Soil moisture will remain relatively high all-year round and soils will stay somewhat warmer during the winter as compared to the tundra (Rouse 1984). In an ecotone sparsely covered with trees and tree-stands, i.e. at the beginning of tree invasion, snow depth and its side effects may vary abruptly and widely (Holtmeier 1978, 2003, 2005a; Daly 1984; Holtmeier & Broll 1992; Broll & Holtmeier 1994; Kullman 2005a).

Increased snow pack may facilitate seedling establishment (e.g., Germino & Smith 1999, 2000; Germino et al. 2002; Smith et al. 2003; Bekker 2005), particularly in dry years and in dry regions. On the other hand, long-lying

snow may curtail the growing season and increase snow fungus infection (*Phacidium infestans*, *Herpotrichia juniperi*, *Gremeniella abietaina*) of seedlings of evergreen conifers, mainly in wet years and maritime regions (Tab. 2, Fig. 13). Deciduous tree species such as birch, aspen and rowan (e.g., *Sorbus aucuparia*) would not be affected. In addition, mechanical damage to the seedlings and trees by heavy snow loads is likely (e.g., Seki et al. 2005).

Within the treeline ecotones, growing tree population may reduce the risk of summer frost damage by reducing the exposure of seedlings and saplings to intense solar radiation of days following cold nights (e.g., Lundmark & Hällgren 1987; Örlander 1993). Growing tree populations will even out the effects of local topography in the treeline ecotones on wind, snow relocation and solar radiation.

At the northern treeline, reduced wind velocity will exacerbate insect harassment of reindeer and caribou, mainly by warble flies (Hypoderma tarandi L.) and nose-bot flies (Cephenemyia trompe L.), thus affecting animal condition and survival (e.g., Mörschel & Klein 1997; Hagemoen & Reimers 2002; Holtmeier 2002). In northernmost Europe, this will have negative effects on the reindeer industry economy.

5 Research needs

The changing treeline spatial pattern (Fig. 14; see also Fig. 3) and its regional variation have to be considered to be the main objective of research on treeline position in relation to altitudinal and northward relocation. Regional differentiation of the complex phenomenon "treeline" is needed for speculation on the physiognomic, biological and ecological diversity of future altitudinal and polar treelines. Long-term re-



Figure 12: Treeline ecotone on Rollins Pass (east slope of the Colorado Front Range) in early summer. While the alpine tundra is almost snow-free the treeline ecotone and the forest floor are still covered with snow. Trees invading the present alpine tundra will gradually increase accumulation of drifting snow thus prolonging winter snow cover. Photograph taken by F.-K. Holtmeier, 29 June 1979.

search at the regional and landscape scales within different climatic regions, supported by as many as possible manipulations and other experimental studies in the field and laboratory (see also Callaghan et al. 2002a) appears to be the only way to obtain a deeper insight into the spatial and temporal treeline dynamics and to gain a better understanding of the functional relationships between the many treeline-relevant factors and the fate of the trees (growth, reproduction, survival, etc.).

As to the functional "mechanism" of treeline advance, studies on the functional relationships between regeneration success (survival of seedlings and saplings), for example, and topographically-controlled site conditions are still comparatively rare in the treeline zones and are urgently needed. The varying distribution of soil temperature and soil moisture, as related to topography (runoff, seepage), substrates (texture, soil organic

matter), plant cover (transpiration, interception of solar radiation, water use), needs to be studied more intensively at the local and landscape scales.

The physiological response of trees, particularly of seedlings and saplings, to low soil temperatures and related effects have to be studied in different treeline environments. Recently, inhibition of carbon investment due to low temperatures in the rooting zone has been put forward to be the main effect of low soil temperature on tree growth at the altitudinal treeline during the growing season rather than insufficient carbon gain or nutrient limitation, for example (Körner 1998a, 1998b, 1999; Hoch et al. 2002; Körner 2003; Hoch & Körner 2003; Körner & Paulsen 2004; Shi et al. 2006). However, this "carbon sink hypothesis" contrasts with many observations (e.g., Benecke 1972; Ellenberg 1975; Tranquillini 1979; Turner & Streule 1983; Stevens & Fox 1991; Slatyer & Noble 1992;

Sveinbjörnsson et al. 1996; Körner 1994; Karlsson & Nordell 1996; Cairns 1998; Cairns & Malanson 1998; Karlsson & Weih 2001; Hättenschwiler et al. 2002; Smith et al. 2003; Brodersen et al. 2006). It has been speculated that the better trees are adapted to harsh treeline climates the less likely carbon will be a limiting factor to tree growth (Körner 2005). Thus, the carbon-sink hypothesis needs further verification, especially for the establishment and survival of seedlings, before there can be any global generalizations (Smith et al. 2003).

Furthermore, the interactions of climatic summer and winter conditions (outside the tropics) and their effects on seedling establishment and survival need to be more intensely studied in different treeline climates (continental, maritime) before speculating on the possible effects of a warmer environment.

Moreover, consideration has to be given to the ecological properties and requirements of the tree species represented at the altitudinal and polar treelines. In particular, their sensitivity and response to extreme events

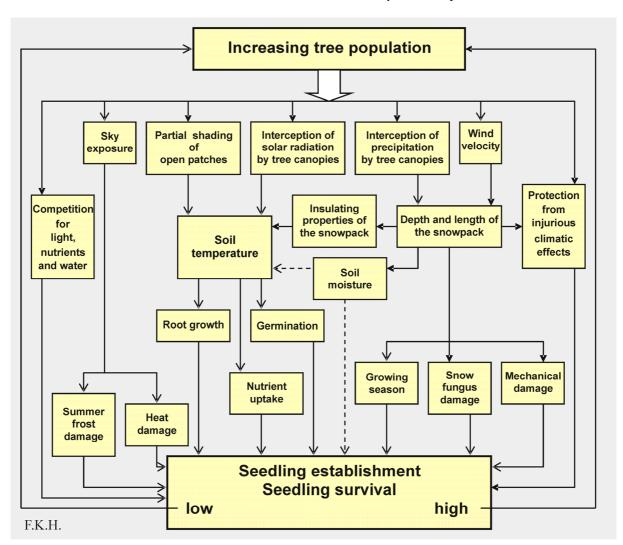


Figure 13: Consequences of increasing tree population within the treeline ecotone and beyond the tree limit. Open arrow heads mean decrease or adverse effects. Filled arrow heads mean increase and beneficial effects. Dashed lines with open arrow head mean positive or negative effects depending on the given situation.

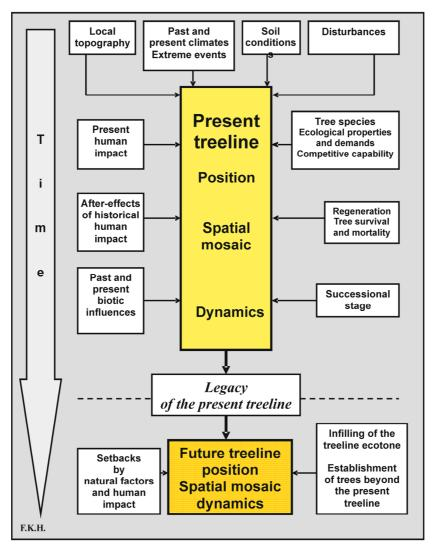


Figure 14: Position, spatial pattern and dynamics of treeline as a result of historical treeline legacy and environmental change.

and a gradually changing environment (physical and biotic) need to be considered. In this context, the adaptability of the tree species to the future environmental conditions will play an important role. Acclimation may lag behind a rapidly changing climate

Additionally, the distribution pattern of trees within the landscape mosaic, and not least, their competitive ability must be taken into consideration. Diseases, pathogens (e.g., parasitic snow fungi), insect infestations and the effects of wildlife (Holtmeier 2002; Cairns & Moen 2004) have also to be included as agents causing disturbances to

trees and other vegetation. Possible positive and negative effects of disturbances need to be assessed. Disturbances may result in increased tree mortality and decline of tree stands or in intense regeneration and better growth of trees thus influencing the dynamics (e.g., mosaic cycles) within the future treeline ecotones. Mosaic cycles often run counter to the long-term trend in treeline development. Not least, there is a great unsatisfied need for studies on the consequences of changing climate for the treelines on tropical mountains (e.g., Bader 2007).

In principle, remote sensing using space borne techniques (high resolution satellite imagery, orthophotos) are excellent instruments to record the changing spatial and transient structures such as tree canopy cover, kind of vegetation, paludification (e.g., Callaghan et al. 2002b; Crawford et al. 2003), and temporal monitoring of the meltout pattern in the treeline ecotone at high spatial resolution even in remote and inaccessible regions (e.g., Rees et al. 2002). Remote sensing combined with data from as many as possible field studies and experimental studies in the field and laboratory will contribute to rapidly filling the present local and regional knowledge gaps on spatial and temporal structures of both the northern and mountain treelines and help exploring the functional relationships behind them. Not least, there is a particular need for similar studies on the altitudinal treeline in the tropics and also in the southern hemisphere temperate zone. The worldwide documentation of the treeline spatial patterns and development (e.g., changing tree population density) is an indispensable step in future treeline research rather than further focusing on "better" coincidences between the position of treeline and certain mean air and/or soil temperatures considered to be essential to tree growth.

Modelling will help to assess the possible magnitude of treeline advance to greater altitude and more northern latitude. Scenarios may give an idea of changing spatial patterns of the treeline landscape. In contrast to firstgeneration "equilibrium models" Cramer 1997; Skre et al. 2002), dynamic vegetation models (e.g., Wolf et al. 2007) are able to represent continuous changes by including processes such as establishment, growth, reproduction and mortality, physiological adaptation and competition. Every assessment of treeline response to future climate change must consider the effects of local site conditions and feedbacks of increasing tree population in modulating this

change (e.g., Holtmeier 1985, 1989, 1995a; Luckman & Kavanagh 1998; Holtmeier 2003). So-called "ground truths" are imperative as ever. However, adding all these complexities to the existing models would increase uncertainties in the predictions (Bachelet & Neilson 2000).

Up- and downscaling of empirically found relationships between factors apparently influencing tree growth and treeline have become very popular. The relative importance of the factors varies by the scale of consideration. However, downscaling of statistical relationships existing between the treeline and one or two apparently tree growth limiting environmental factors (e.g., low temperature, aridity) found at the global or zonal scale would produce simplistic scenarios that disguise the complexity of the treeline phenomenon rather than being a contribution to a better causal (functional) understanding. On the other hand, the possibility of upscaling relationships found between soil conditions, tree growth and patchiness of the treeline ecotone is also limited as they depend on the topographical context and thus vary very locally. Soils specific to treeline do not exist. Instead, mosaics of different soil types closely related to the geological substrate, more or less varying with microtopography and plant cover (e.g., grassland, dwarfshrub vegetation) are common to the mountain and northern treeline ecotones (e.g., Burns 1980; Holtmeier 2003; Broll 1994, 1998, 2000).

In short, the complexity of the treeline phenomenon gives us no reason to assume that we will be able to predict reliably how tree growth, tree regeneration and mortality, plant assemblages and animal populations might interact with environmental change in the future. How this "story" will continue may well produce many future surprises for forestry, ecology and for the well-being of our Planet.



Acknowledgements

Our thanks go to the Deutsche Forschungsgemeinschaft which supported our treeline field work in North America, northern Europe and in the Alps since the late 1960s. Moreover, we are grateful to the EU (LAPBIAT) for sponsoring our more recent fieldwork in Finnish Lapland. Special thanks go to Prof. Dr. Robert M. M. Crawford (St. Andrews, Scotland) for revising the manuscript and to Dr. James B. Benedict (Ward, Colorado) for pictures of treeline in his research areas.

References

- ACIA (Arctic Climate Impact Assessment) 2004. Impacts of a warming Arctic. Cambridge University Press, Cambridge.
- Almquist, C., Bergsten, U., Bondesson, L. & U. Eriksson 1998. Predicting germination capacity of Pinus sylvestris and Picea abies seeds using temperature data from weather stations. Canadian Journal of Forest Research 28, 1530-1535.
- Anschlag, K. 2006. Regeneration der Fjellbirke (Betula pubescens ssp. czerepanovii) und Wurzelsysteme ihres Jungwuchses im Waldgrenzökoton, Finnische Subarktis. Dissertation Fachbereich Geowissenschaften, Mathematisch-Naturwissenschaftliche Fakultät, Universität Münster.
- Arno, S. F. 1984. Timberline, mountain and arctic frontiers. The Mountaineers, Seattle.
- Autio, J. & A. Colpaert 2005. The impact of elevation, topography and snow load damage of trees in the position of the ac-

- tual timberline on the fells in central Finnish Lapland. Fennia 183, 15-36.
- Bachelet, D. & R. P. Neilson 2000. Biome redistribution under climate change. USDA Forest Service General Technical Report RMRS-GETR-59, 18-44
- Bader, M. Y. 2007. Tropical alpine treelines how ecological processes control vegetation patterning and dynamics. PhD thesis, Wageningen University, Wageningen, The Netherlands.
- Bekker, M. F. 2005. Positive feedback between tree establishment and patterns of subalpine forest advancement, Glacier National Park, Montana, U. S. A. Arctic, Antarctic, and Alpine Research 37, 97-107.
- Beneke, U. 1972. Wachstum, CO₂-Gaswechsel und Pigmentgehalt einiger Baumarten nach Ausbringung in verschiedenen Höhenlagen. Angewandte Botanik 46, 117-135.
- Betts, A. K. & J. H. Ball 1997. Albedo over the boreal forest. Journal of Geophysical Research 102 (D 24), 28.901-28.909.
- Biondi, F. 2001. A 400-year-tree-ring chronology from the tropical treeline of North America. Ambio 30, 162-166.
- Blüthgen, J. 1942. Die polare Baumgrenze in Lappland. Veröffentlichungen des Deutschen Wissenschaftlichen Institutes zu Kopenhagen, Reihe I, Arktis 10.
- Bonan, G. B., Pollard, D. & S. L. Thompson 1992. Effects of boreal forest vegetation on global climate. Nature 359, 716-718.
- Brandes, R. 2006. Waldgrenzen griechischer Hochgebirge unter besonderer Berücksichtigung des Taygetos, Südpeloponnes (Waldgrenzdynamik, Tannensterben, Dendroökologie). Dissertation, University of Erlangen.
- Brodersen, C. R., Germino, M. J. & W. K. Smith 2006. Photosynthesis during an episodic drought in Abies lasiocarpa and Picea engelmannii across an alpine treeline. Arctic, Antarctic, and Alpine Research 38, 34-41.

- Broll, G. 1994. Influence of the soil mosaic on biodiversity at heath sites in the European Subarctic. Transactions 15th World Congress of Soil Science (Mexico) 4a, 220-231.
- Broll, G. 1998. Diversity of soil organisms in alpine and arctic soils in Europe. Review and research needs. Pireneos 151-152, 43-72.
- Broll, G. 2000. Influence of overgrazing by reindeer on soil organic matter and soil microclimate of well-drained soils in the Finnish Subarctic. In: R. Lal, J. M. Kimble & B. A. Stewart (eds.): Global climate change and cold regions ecosystems, Boca Raton Advances in Soil Science 2000, 163-172.
- Broll, G. & F.-K. Holtmeier, 1994. Die Entwicklung von Kleinreliefstrukturen im Waldgrenzökoton der Front Range (Colorado, USA) unter dem Einfluß leewärts wandernder Ablegergruppen (*Picea engelmannii* and *Abies lasiocarpa*). Erdkunde 48, 48-59.
- Broll, G., Holtmeier, F.-K., Anschlag, K., Brauckmann, J., Wald, S. & B. Drees (submitted). Landscape mosaic in the treeline ecotone on Mt Rodjanoaivi, Subarctic Finland.
- Brunstein, F. C. & D. K. Yamaguchi 1992. The oldest known Rocky Mountains bristlecone pines (Pinus aristata Engelm.). Arctic and Alpine Research 24, 253-256.
- Bruun, H. & J. Moen 2003. Nested communities of alpine plants on isolated mountains: relative importance of colonization and extinction. Journal of Biogeography 30, 297-303.
- Bryson, R. A. 1966. Air masses, streamlines, and the boreal forest. Geographic Bulletin 8, 228-269.
- Bugmann, H. & C. Pfister 2000. Impacts of interannual climate variability on past and future forest composition. Regional Environmental Change 1, 112-125.
- Burga, C. & R. Perret 2001. Monitoring of eastern and southern Swiss alpine tim-

- berline ecotones. In: Burga, C. A. & A. Kratochwil (eds.): Biomonitoring. General and applied aspects on regional and global scales, Kluwer Academic Publishers, Dordrecht, Boston, London, 179-194.
- Burns, S. 1980. Alpine soil distribution and development, Indian Peaks, Colorado Front Range. Ph. D. thesis, University of Colorado, Boulder.
- Butler, D. R., Malanson, G. P., & D. M. Cairns 1998. Stability of alpine treeline in Glacier National Park, Montana, USA. Phytocoenologia 22, 485-500.
- Cairns, D. 1998. Modeling controls on pattern at alpine treeline. Geographical and Environmental Modelling 2, 43-63.
- Cairns, D. & G. P. Malanson 1998. Environmental variables influencing the carbon balance at the alpine treeline: a model approach. Journal of Vegetation Science 9, 679-692.
- Cairns, D. & J. Moen 2004. Herbivory influences tree lines. Journal of Ecology 92, 1019-1024.
- Callaghan, T. V., Crawford, R. M. M., Eronen, M., Hofgaard, A., Payette, S., Rees, W. G., Skre, O., Sveinbjörnsson, B., Vlassova, T. K. & B. R. Werkman 2002a. The dynamics of the tundra-taiga boundary: an overview and suggested coordination and integrated approach to research. Ambio Special Report 12, 3-5.
- Callaghan, T. V., Werkman, B. R. & R. M. M. Crawford 2002b. The tundra-taiga interface and its dynamics: concepts and applications. Ambio Special Report 12, 6-14.
- Camarero, J. J. & E. Gutiérrez 2000. Recent spatiotemporal variability of Pinus uncinata regeneration in altitudinal treeline ecotones (Spanish Central Pyrenees). International Conference on Dendrochronology for the Third Millenium, 2.-7. April, Mendoza, Argentina, 222.
- Chapin, F. S., Eugster, W., McFadden, J. P., Lynch, A. H. & D. A. Walker 2000. Summer differences among arctic ecosystems

- in regional climate forcing. Journal of Climate 13, 2002-2010.
- Cramer, W. 1997. Modeling the possible impact of climate change on broad-scale vegetation structure: example from northern Europe. In: W. C. Oechel, T. Callaghan, T. Gilmanov, J. I. Holten, B. Marwell, U. Molau, & B. Sveinbjörsson (eds.): Global change and Arctic terrestrial ecosystems, Springer, New York, 312-329.
- Crawford, R. M. M. 1978. Ecological hazards of oceanic environments. New Phytologist 128, 257-281.
- Crawford, R. M. M. 2005. Peripheral plant populations survival in polar regions. In: Broll, G. & B. Keplin (eds.): Mountain ecosystems. Studies in treeline ecology, Springer, Berlin, Heidelberg, 44-76.
- Crawford, R. M. M., Jeffree, C. E. & W. G. Rees 2003. Paludification and forest retreat in northern oceanic environments. Annals of Botany 91, 213-226.
- Cuevas, J. G. 2000. Tree recruitment at the *Nothofagus pumilio* alpine timberline in Tierra del Fuego. Chile Journal of Ecology 88, 840-855.
- Cuevas, J. G. 2002. Episodic regeneration of the Nothofagus pumilio alpine timberline in Tierra del Fuego, Chile. Journal of Ecology 90, 52-60.
- Cui, M. & W. K. Smith 1991. Photosynthesis, water relations and mortality of *Abies lasiocarpa* seedlings during natural establishment. Tree Physiology 8, 37-46.
- Cullen, L. E., Stewart, G. H., Duncan, R. P. & J. G. Palmer 2001. Disturbance and climate warming influences on New Zealand Nothofagus tree-line population dynamics. Journal of Ecology 89, 1061-1071.
- Dahl, E. 1986. Zonation in arctic and alpine tundra and fellfield ecobiomes. In: N. Polunin (ed.): Ecosystem theory and application, Chichester, 32-62.
- Dahms, A. 1992. Wachstumsbedingungen bei *Picea engelmanni* (Parry) Engelm. und *Abies lasiocarpa* (Hook) Nutt. an unter-

- schiedlich windexponierten Standorten im Waldgrenzbereich der Colorado Front Range (U.S.A.). Dissertation, Mathematisch-Naturwissenschaftliche Fakultät, Westfälische Wilhelms-Universität, Münster.
- Dalen, L. & A. Hofgaard 2005. Differential regional treeline dynamics in the Scandes Mountains. Arctic, Antarctic, and Alpine Research 37, 284-296.
- Daly, C. 1984. Snow distribution patterns in the alpine Krummholz zone. Progress in Physical Geography 8, 157-175.
- Daniels, L. D. 2000. The dynamics of altitudinal treelines in northern Patagonia: spatio-temporal influences. PhD Thesis, University of Colorado.
- Davis, M. B. 1986. Climate instability, time lags, and community disequilibrium. In: J. Diamond. & T. Case (eds.): Community ecology: Harper and Row, New York, 269-284.
- Dullinger, S., Dirnböck, T. & G. Grabherr 2003. Patterns of shrub invasion into high mountain grassland of the Northern Calcareous Alps, Austria. Arctic, Antarctic, and Alpine Research 35, 434-441.
- Dullinger, S., Dirnböck, T. & G. Grabherr, G. 2004. Modelling climate change-driven treeline shifts: relative effects of temperature increase, dispersal and invasibilty. Journal of Ecology 92, 241-252.
- Ellenberg, H. 1975. Vegetationsstufen in perhumiden bis ariden Bereichen der tropischen Anden. Phytocoenologia 2, 368-387
- Elliott, D. 1979. The current regenerative aspect of the northern Canadian trees, Keewatin, N.W.T., Canada: Some preliminary observations. Arctic and Alpine Research 11, 243-251.
- Elliott-Fisk, D. 1983. The stability of the northern Cascade tree-limit. Annals of American Geographers 73, 560-576.
- Elliott, D. & S. Short 1979. The northern limit of trees in Labrador: A discussion. Arctic 32, 201-206.

- Foley, J. A., Kutzbach, J. E., Coe, M. T. & S. Levis 1994. Feedbacks between climate and boreal forests during the Holocene. Nature 371, 52-54.
- Gamache, I. & S. Payette 2004. Height growth response of treeline black spruce to recent climate warming across the forest-tundra of eastern Canada. Journal of Ecology 92, 835-845.
- Gamache, I. & S. Payette, S. 2005. Latitudinal response of subarctic tree lines to recent climate change in eastern Canada. Journal of Biogeography 32, 849-862.
- Geddes, C. A., Brown, D. G. & D. B. Fagre 2005. Topography and vegetation as predictors of snow water equivalent across the alpine treeline ecotone at Lee Ridge, Glacier National Park, Montana, U.S.A. Arctic, Antarctic, and Alpine Research 37, 197-205.
- Germino, M. J. & W. K. Smith 1999. Sky exposure, crown architecture, and low-temperature photoinhibition in conifer seedlings at alpine treeline. Plant Cell Environment 22, 407-415.
- Germino, M. J. & W. K. Smith 2000. Differences in microsite, plant form, and low-temperature photoinhibition of photosynthesis in alpine plants. Arctic, Antarctic, and Alpine Research 32, 388-396.
- Germino, M. J., Smith, W. K. & A. C. Resor 2002. Conifer seedling distribution and survival in an alpine tree ecotone. Plant Ecology 162, 157-168.
- Giorgi, F. & B. Hewitson 2001. Regional climate information evaluation and projections. Climate change 2001. In: J. T. Houghtons, Y. Ding, D. J. Griggs, P. Noguer, S. Van der Linden, X. Dai, K. Maskell & C. A. Johnsons (eds.): The scientific basis. Contributions of working group 1 to the third assessment report of the intergovernmental panel on climate change, Cambridge University Press, Cambridge, 583-638.
- Grace, J. 1988. The functional significance of short stature in montane vegetation. Plant form and vegetation structure,

- SPH Academic publishing by, The Hague, 201-209.
- Grace, J. 1989. Tree lines. Philosophical Transactions Royal Society London B 234, 233-245.
- Grace, J., Beringer, F. & L. Nagy 2002. Impacts of climate change on the tree line. Annals of Botany 90, 537-544.
- Graumlich, L. J. & L. B. Brubaker 1986. Reconstruction of annual temperature (1590-1979) for Longmire, Washington, derived from tree rings. Quaternary Research 25, 223-234.
- Graumlich, L. J., Brubaker, L. B. & C. C. Grier 1989. Long-term trends in forest net primary production: Cascade Mountains, Washington. Ecology 70, 405-410.
- Graumlich, L. 1991. Subalpine tree growth, climate and increasing CO₂: an assessment of recent growth trends. Ecology 72, 1-11.
- Gross, M., Rainer, I. & W. Tranquillini 1991. Über die Frostresistenz der Fichte mit besonderer Berücksichtigung der Zahl der Gefrierzyklen und der Geschwindigkeit der Temperaturänderung beim Frieren und Auftauen. Forstwissenschaftliches Centralblatt 110, 207-217.
- Haag, R. W. & L. C. Bliss 1974. Functional effects of vegetation on the radiant energy budget of boreal forest. Canadian Geotechnical Journal 11, 374-379.
- Hagemoen, R. I. M. & E. Reimers 2002. Reindeer summer activity pattern in relation to weather and insect harassment. Journal of Animal Ecology 71, 883-892.
- Halloy, S. 1989. Altitudinal limits of life in subtropical mountains: What do we know? Pacific Science 43, 170-184.
- Hansen-Bristow, K. J. 1981. Environmental controls influencing the altitude and form of the forest-alpine tundra ecotone, Colorado Front Range. PhD thesis, University of Colorado, Boulder.
- Harding, R., Kuhry, P., Christensen, T. R., Sykes, M. T., Dankers, R. & S. Van der Linden 2002. Climate feedbacks at the

- tundra-taiga interface. Special Ambio Report 12, 47-55.
- Hare, F. K. 1971. Snow-cover problems near the Arctic tree-line of North America. Report Kevo Subarctic Research Station 8, 31-40.
- Harris, C. 2005. Climate change, mountain permafrost degradation and geotechnical hazard. In. U. M. Huber, H. K. M. Bugmann & M. A. Reasoner (eds.): Global change and mountain regions. An overview of current knowledge. Advances in Global Change Research 23, 215-524.
- Hättenschwiler, S., Handa, T., Egli, L., Ashoff, R., Amman, W. & C. Körner, C. 2002. Atmospheric CO₂ enrichment of alpine treeline conifers. New Phytologist 156, 363-375.
- Henning, I. 1974. Geoökologie der Hawaii-Inseln. Erdwissenschaftliche Forschung 9, Wiesbaden.
- Henttonen, H., Kanninen, M., Nygren, M. & R. Ojansuu 1986. The maturation of Pinus sylvestris seed in relation to temperature climate in northern Finland. Scandinavian Journal of Forest Research 1, 243-249.
- Hiemstra, C. A., Liston, G. E. & W. A. Reiners 2002. Snow redistribution by wind and interactions with vegetation at upper treeline in the Medicine Bow Mountains, Wyoming, U.S.A. Arctic, Antarctic, and Alpine Research 34, 262-273.
- Hiltunen, R. 1980. Tuulenpieksemän ja lumenviipymän lämpötila ja lumioloista Pikku Mallalla (Temperature and snow conditions on snow beds and windexposed places on Pikku Malla). Luonnon Tutkija 84, 11-14.
- Hobbie, S-E. & F. S. Chapin III 1998. An experimental test of limits to tree establishment in Arctic tundra. Journal of Ecology 86, 449-461.
- Hoch, G., Popp, M. & C. Körner 2002. Altitudinal increase in mobile carbon pools in Pinus cembra suggests sink limitation in growth at the Swiss treeline. Oikos 98, 361-374.

- Hoch, G. & C. Körner 2003. The carbon charging of pines at the climatic treeline: a global comparison. Oecologia 135, 10-21
- Hofgaard, A. & B. Wilmann 2002. Plant distribution pattern across the forest-tundra ecotone: The importance of treeline position. Ecoscience 9, 375-385.
- Höllermann, P. 1978. Geoecological aspects of the upper timberline in Tenerife, Canary Islands. Arctic and Alpine Research 10, 365-382.
- Holtmeier, F.-K. 1967a. Zur natürlichen Wiederbewaldung aufgelassener Alpweiden im Oberengadin. Wetter und Leben 19, 195-202.
- Holtmeier, F.-K. 1967b. Die Verbreitung der Holzarten im Oberengadin unter dem Einfluß des Menschen und des Lokalklimas. Erdkunde 21, 249-258.
- Holtmeier, F.-K. 1973. Geoecological aspects of timberline in Northern and Central Europe. Arctic and Alpine Research 5, 45-54.
- Holtmeier, F.-K. 1974. Geoökologische Beobachtungen und Studien an der subarktischen und alpinen Waldgrenze in vergleichender Sicht (nördliches Fennoskandien/Zentralalpen). Erdwissenschaftliche Forschung VIII, Wiesbaden.
- Holtmeier, F.-K. 1978. Die bodennahen Winde in den Hochlagen der Indian Peaks Section, Colorado Front Range. Münstersche Geographische Arbeiten 3, 3-47.
- Holtmeier, F.-K. 1979. Die polare Waldgrenze (forest-tundra-ecotone) in geoökologischer Sicht. In: L. M. Müller-Wille & H. Schroeder-Lanz (eds.): Kanada und das Nordpolargebiet, Trierer Geographische Studien, Sonderheft 2, 230-246.
- Holtmeier, F.-K. 1985. Die klimatische Waldgrenze Linie oder Übergangssaum (Ökoton)? Ein Diskussionsbeitrag unter besonderer Berücksichtigung der Waldgrenzen in den mittleren und hohen Breiten der Nordhalbkugel. Erdkunde 39, 271-285.

- Holtmeier, F.-K. 1986. Über Bauminseln (Kollektive) an der klimatischen Waldgrenze unter besonderer Berücksichtigung von Beobachtungen in verschiedenen Hochgebirgen Nordamerikas. Wetter und Leben 38, 121-139.
- Holtmeier, F.-K. 1989. Ökologie und Geographie der oberen Waldgrenze. Berichte der Reinhold Tüxen-Gesellschaft 1, 45-54.
- Holtmeier, F.-K. 1993. Der Einfluß der generativen und vegetativen Verjüngung auf das Verbreitungsmuster der Bäume und die ökologische Dynamik im Waldgrenzbereich. Beobachtungen und Untersuchungen in Hochgebirgen Nordamerikas und den Alpen. Geoökodynamik 14, 153-182.
- Holtmeier, F.-K. 1995a. Waldgrenze und Klimaschwankungen ökologische Aspekte eines vieldiskutierten Phänomens. Geoökodynamik 16, 1-24.
- Holtmeier, F.-K. 1995b: European larch in Middle Europe with special reference to the Swiss Alps. In: W. C. Schmidt, & K. J. McDonald, (eds.): Ecology and management of Larix forests, A look ahead, Proceedings of an international symposium, Whitefish, Montana, U.S.A., October 5-9, 1992. United States Department of Agriculture, Forest Service, Intermountain Research Station, General Technical Report GTR-INT 319, 41-49.
- Holtmeier, F.-K. 1996. Der Wind als landschaftsökologischer Faktor in der subalpinen und alpinen Stufe der Front Range, Colorado. Arbeiten aus dem Institut für Landschaftsökologie 1, Münster, 19-45.
- Holtmeier, F.-K. 1999. Ablegerbildung im Hochlagenwald und an der oberen Waldgrenze in der Front Range, Colorado. Mitteilungen der Deutschen Dendrologischen Gesellschaft 84, 39-61.
- Holtmeier, F.-K. 2002. Tiere in der Landschaft. Einfluss und ökologische Bedeutung, Ulmer Verlag, Stuttgart.

- Holtmeier, F.-K. 2003. Mountain timberlines. Ecology, patchiness, and dynamics. Advances in Global Change Research 14, Dordrecht, Boston, London.
- Holtmeier, F.-K. 2005a. Relocation of snow and its effects in the treeline ecotone. Die Erde 136, 143-173.
- Holtmeier, F.-K. 2005b. Change in the timberline ecotone in northern Finnish Lapland during the last thirty years. Reports from the Kevo Subarctic Research Station 23, 97-113.
- Holtmeier, F.-K. & G. Broll 1992. The influence of tree island on microtopography and pedoecological conditions in the forest-alpine tundra ecotone on Niwot Ridge, Colorado Front Range, U.S.A. Arctic and Alpine Research 24, 216-228.
- Holtmeier, F.-K., Müterthies, A. & G. E. Stevens 1996. Effektive Verjüngung und Zuwachs der Kiefer (Pinus sylvestris) und Fichte (Picea abies) an ihrer Höhengrenze in Finnisch-Lappland während der letzten 100 Jahre. Arbeiten aus dem Institut für Landschaftsökologie 1, Münster, 85-99.
- Holtmeier, F.-K., Broll, G., Müterthies, A. & K. Anschlag 2003. Regeneration in the treeline ecotone: northern Finnish Lapland. Fennia 181, 103-128.
- Holtmeier, F.-K., Broll, G. & K. Anschlag, 2004. Winderosion im Waldgrenzbereich und in der alpinen Stufe einiger nordfinnischer Fjelle. GeoÖko 25, 203-224.
- Holtmeier, F.-K. & G. Broll 2005. Sensitivity and response of the northern hemisphere altitudinal and polar treelines to environmental change at landscape and local scales. Gobal Ecology and Biogeography 14, 395-410.
- Holtmeier, F.-K. & G. Broll, 2006. Radiocarbon-dated peat and wood remains from the Finnish Subarctic evidence of treeline and landscape history. The Holocene 16, 743-751.
- Horvat, I., Glavac, V. & H. Ellenberg. 1974. Vegetation Südosteuropas. Stuttgart.

- Hustich, I. 1937. Pflanzengeographische Studien im Gebiet der Niederen Fjelde im westlichen Finnisch Lappland. Teil I. Acta Botanica Fennica 19.
- Hustich, I. 1942. Pflanzengeographische Forschungen und Probleme in Finnisch-Lappland. Botanikai Közlemenyek 36, 233-246.
- Hustich, I. 1958. On the recent expansion of the scotch pine in northern Europe. Fennia 82.
- IPCC (Intergovernmental Panel on Climate Change) 2001. Climate change 2001. Impacts, adaptation, and vulnerability. Cambridge University Press, Cambridge.
- Ives, J. D. 1973. Studies on high altitude geoecology of the Colorado Front Range. A review of the research program of the Institute of Arctic and Alpine Research 5, 67-75.
- Ives, J. D. 1978. Remarks on the stability of timberline. Erdwissenschaftliche Forschung 11, 313-317.
- Ives, J. D. & K. J. Hansen-Bristow 1983. Stability and instability of natural and modified upper timberline landscapes in the Colorado Rocky Mountains, U. S. A. Mountain Research and Development 3, 149-155.
- Johnson, D. M., Germino, M. J. & W. K. Smith 2004. Abiotic factors limiting photosynthesis in Abies lasiocarpa and Picea engelmannii seedlings below and above the alpine timberline. Tree Physiology 24, 377-386.
- Juntunen, V., Neuvonen, S., Norokorpi, Y. & T. Tasanen 2002. Potential for timberline advance in northern Finland, as revealed by monitoring during 1983-99. Arctic 55, 348-361.
- Juntunen, V. & S. Neuvonen 2006. Natural regeneration of Scots pine and Norway spruce close to the timberline in northern Finland. Silva Fennica 40 (3), 443-458.
- Kallio, P. & J. Lehtonen 1973. Birch forest damage caused by Oporinia autumnata (Bkh.) in 1965-1966 in Utsjoki, N-

- Finland. Reports from the Kevo Subarctic Research Station 10, 55-69.
- Karlsson, P. S. & O. Nordell 1996. Effects of soil temperature on nitrogen economy and growth of mountain birch seedlings near its presumed low temperature distribution limit. Ecoscience 3, 183-1189.
- Karlsson, P. S. & M. Weih 2001. Soil temperatures near the distribution limit of the mountain birch (Betula pubescens ssp. czerepanovii): Implications for seedling nitrogen economy and survival. Arctic, Antarctic, and Alpine Research 33, 88-92.
- Kearney, M. S. & B. H. Luckman 1983. Holocene timberline fluctuations in Jasper National Park, Alberta. Science 221, 261-263.
- Kinnaird, J. W. 1974. Effects of site conditions on the regeneration of birch (Betula pubescens roth. and Betula pubescens erh.). Journal of Ecology 62, 647-474.
- Kjällgren, L. & L. Kullman 1998. Spatial patterns and structure of the mountain birch tree-limit in the southern Swedish Scandes a regional perspective. Geografiska Annaler 80A, 1-16.
- Körner, C. 1994. Impact of atmospheric changes on high mountain vegetation. In: M. Beniston (ed.): Mountain environments in changing climates, London, New York, 155-166.
- Körner, C. 1998a. A re-assessment of high elevation treeline positions and their explanation. Oecologia 115, 445-459.
- Körner, C. 1998b. Worldwide positions of alpine alpine treelines and their causes. In: M. Beniston (ed.): The impacts of climatic variability on forest, 221-229.
- Körner, C. 1999. Alpine plant life. Springer-Verlag, Berlin, Heidelberg, New York.
- Körner, C. & J. Paulsen 2004. A world-wide study of high altitude treeline temperatures. Journal of Biogeography 31, 713-732.
- Körner, C. 2003. Carbon limitation in trees. Journal of Ecology 91, 4-7.

- Körner, C. 2005. The green cover of mountains in a changing environment. In: U. M. Hubter, H. K. M. Bugmann & M. A. Reasoner (eds.): Global change and mountains regions. An overview of current knowledge. Advances in Global Change Research 23, Dordrecht, 367-375.
- Krebs, P. V. 1973. Dendrochronology and distribution of bristlecone pine (*Pinus aristata engelm.*) in Colorado. Arctic and Alpine Research 5, 149-150.
- Krebs, J. S. & R. G. Barry 1970.: The arctic front and the tundra-taiga boundary in Eurasia. Geographical Review 60, 548-554.
- Kullman, L. 1987. A decade of tree-line monitoring in the southern Swedish Scandes. UNGI Rapport 65, 191-202.
- Kullman, L. 1990. Dynamics of altitudinal tree-limits in Sweden: A review. Norwegian Journal of Geography 44: 103-116.
- Kullman, L. 2000. Tree limit rise and recent global warming: a case study from the Swedish Scandes. Norwegian Journal of Geography 54, 49-59.
- Kullman, L. 2002. Rapid recent rangemargin rise of tree and shrub species in the Swedish Scandes. Journal of Ecology 90, 68-77.
- Kullman, L. 2003. Changes in alpine plant cover: Effects of climate warming. Svensk Botanisk Tidskrift 97, 210-221.
- Kullman, L. 2004. The changing face of the alpine world. Global Change Newsletter 57, 12-14.
- Kullman, L. 2005a. Trädgränsen i Dalafjällen. Del 1. Gamla och nya träd på Fulufjellät vegetationshistoria på hög nivå. Miljövårdsenheten Rapport 2005, 10.
- Kullman, L. 2005b. Wind-conditioned 20th century decline of birch treeline vegetation in the Swedish Scandes. Arctic 58, 286-294.
- Kullman, L. 2005c. Mountain taiga of Sweden. In: M. Seppälä (ed.): The physical geography of Fennoscandia, Oxford University Press, 453-497.

- Kullman, L. 2005d. Gamla och nya träd på hög nivå. Svensk Botanik Tidskrift 99 (6), 315-329.
- Kullman, L. 2007. Tree line population monitoring of Pinus sylvestris in the Swedish Scandes, 1973-2005: implications for tree line theory and climate change ecology. Journal of Ecology 95, 41-52.
- LaMarche, N. V. 1969. Environment in relation to age of bristlecone pines. Ecology 50, 53-59.
- LaMarche, N. V. 1973. Holocene climatic variations, inferred from treeline fluctuations in the White Mountains. Quaternary Research 3, 632-660.
- LaMarche, N. V. 1977. Dendrochronological and paleoecological evidence for Holocene climatic fluctuations in the White Mountains. Erdwissenschaftliche Forschung 13, 151-155.
- LaMarche, N. V. & H. A. Mooney 1967. Altithermal advance in western United States. Nature 213, 980-982.
- LaMarche, V. C. & H. A. Mooney 1972. Recent climatic change and development of the bristlecone pine (Pinus longaeva Bailey) krummholz zone, Mt. Washington, Nevada. Arctic and Alpine Research 4, 61-72
- LaMarche, V. C., Graybill, D. A., Fritts, H. C. & M. R. Rose 1984. Increasing atmospheric carbon dioxide: Tree ring evidence for growth enhancement in natural vegetation. Science 225, 1019-1021.
- Larsen, J. A. 1965. The vegetation of Ennedai Lake, NWT: studies in arctic and subarctic bioclimatology. Ecological Monographs 35, 37-59.
- Larsen, J. A. 1971. Vegetational relationships with air masses frequencies: Boreal forest and tundra. Arctic 24, 177-194.
- Larsen, J. A. 1980. The boreal ecosystem. New York.
- Larsen, J. A. 1989. The northern forest border in Canada and Alaska. Biotic communities and ecological relationships. Ecological Studies 70, New York.

- Lavoie, C. & S. Payette 1992. Black spruce growth forms as record of a changing winter environment at treeline, Quebec, Canada. Arctic and Alpine Research 24, 40-49
- Légère. A. & S. Payette 1981. Ecology of black spruce (Picea mariana) clonal population in the hemiarctic zone, northern Québec: population dynamics and spatial development. Arctic and Alpine Research 13, 261-276.
- Lescop-Sinclair, K. & S. Payette 1995. Recent advance of the arctic treeline along the eastern coast of Hudson Bay. Journal of Ecology 83, 929-936.
- Leuschner, C. 1996. Timberline and alpine vegetation on the tropical and warm-temperate oceanic islands of the world: elevation, structure and floristics. Vegetatio 123, 193-206.
- Leuschner, C. & M. Schulte 1991. Microclimatic investigations in the tropical alpine scrub of Maui, Hawaii: Evidence for a drought-induced alpine timberline. Pacific Science 45, 152-168.
- Liston, G. E., McFadden, J. P., Sturm, M. & R. A. Pielke 2002. Modelled changes in arctic tundra snow, energy and moisture fluxes due to increased shrubs. Global Change Biology 8, 17-32.
- Lloyd, A. 2005. Ecological histories from Alaskan tree lines provide insight into future change. Ecology 86, 1687-1695.
- Lloyd, A. H. & L. J. Graumlich 1997. Holocene dynamics of treeline forests in the Sierra Nevada. Ecology 78, 1199-1210.
- Lloyd, A. H. & C. L. Fastie 2002. Spatial and temporal variability in the growth and climate response of treeline trees in Alaska. Climatic Change 52, 481-509.
- Lloyd, A. H., Yoshikawa, K., Fastie, C. L., Hinzman, L. & M. Fraver, 2003. Effects of permafrost degradation on woody vegetation at arctic tree line on the Seward Peninsula, Alaska. Permafrost and Periglacial Processes 14, doi: 10.1002/ppp. 1446.

- Löffler, J., Lundberg, A., Rössler, O., Bräuning, A., Jung, G., Pape, R. & D. Wundram 2004. The alpine treeline under changing land use and changing climate: Approach and preliminary results from continental Norway. Norwegian Journal of Geography 58, 183-193.
- Luckman, B. H. & T. A. Kavanagh 1998. Documenting the effects of recent climate change at treeline in the Canadian Rockies. In: M. Beniston & J. L. Innes (eds.): The impact of climatic variability on forests, Heidelberg, 121-144.
- Lundmark, T. & J. E. Hällgren 1987. Effects of frost on shaded and exposed spruce and pine seedlings planted in the field. Canadian Journal of Forest Research 17, 1197-1201.
- MacDonald, G. M., Case, R. A. & J. M. Szeicz 1998. A 538-year record of climate and treeline dynamics from the lower Lena river region of northern Siberia, Russia. Arctic and Alpine Research 30, 334-339.
- Malanson, G. P. 2001. Complex responses to global change at alpine treeline. Physical Geography 22, 333-342.
- Mattson, J. 1995. Human impact on the timberline in the far north of Europe. In: O. Heikkinen, B. Obrebska-Strakel & S. Tuhkanen (eds.): Environmental aspects of timberline in Finland and in the Polish Carpathians, Prace Geograficzne, Zeszyt 98,41-56.
- Mazeda, V. 2005. Stand density in the last millennium at the upper treeline-ecotone in the polar Ural Mountains. Canadian Journal of Forest Research 35, 2082-2091.
- Mellmann-Brown, S. 2002. The regeneration of whitebark pine in the timberline ecotone on Beartooth Plateau, Montana and Wyoming. Dissertation, Fachbereich Geowissenschaften, Mathematisch-Naturwissenschaftliche Fakultät der Westfälischen Wilhelms-Universität, Münster.

- Mellmann-Brown, S. 2005. Regeneration of whitebark pine in the timberline ecotone of the Beartooth Plateau, U.S.A.: Spatial distribution and responsible agents. In: G. Broll & B. Keplin (eds.): Mountain ecosystems. Studies in treeline ecology, Berlin, Heidelberg, New York, 97-115.
- Millar, C., Westfall, R. D., King, J. C. & L. J. Graumlich 2004. Response of subalpine conifers in the Sierra Nevada, California, U.S.A., to 20th-century warming and decadal climate variability. Arctic, Antarctic, and Alpine Research 36 (2), 181-200.
- Moen, J., Aune, K., Edenius, L. & A. Angerbjörn 2004. Potential effects of climate change on treeline position in the Swedish Mountains. Ecology and Society 9: 16.[online] URL:
 - http://www.ecologyandsociety.org/vol9/iss1/art16.
- Mörschel, F. M. & D. Klein 1997. Effects of weather and parasitic insects on behaviour and group dynamics of caribou of the Delta Herd. Canadian Journal of Zoology 75, 1659-1670.
- Müterthies, A. 2002. Struktur und Dynamik der oberen Grenze des Lärchen-Arvenwaldes im Bereich aufgelassener Alpweiden im Oberengadin. Arbeiten aus dem Institut für Landschaftsökologie 11, Westfälische Wilhelms-Universität, Münster.
- Nichols, H. 1976. Historical aspects of the northern Canadian treeline. Arctic 29, 18-47.
- Noble, I. R. 1993. A model of response of ecotones to climate change. Ecological Applications 3, 396-403.
- Oke, T. R. 1987. Boundary layer climates (second edition). Routledge, London, New York
- Örlander, G. 1993. Shading reduces both visible and invisible frost damage to Norway spruce seedlings in the field. Forestry 66, 27-36.
- Payette, S. & R. Gagnon 1979. Tree-line dynamics in Ungava Peninsula, northern Québec. Holarctic Ecology 2, 239-249.

- Payette, S., Filion, L., Delwaide, A. & C. Begin 1989. Reconstruction of treeline vegetation response to long-term climate change. Nature 341, 429-432.
- Payette, S. & C. Morneau 1993. Holocene relict woodland at the eastern Canadian treeline. Quaternary Research 39, 84-89.
- Perkins, T. B., Adams, G. T. & R. M. Klein 1991. Desiccation or freezing? Mechanisms of winter injury to red spruce foliage. American Journal of Botany 78, 1207-1217.
- Peterson, D. L. 1998. Climate, limiting factors and environmental change in high-altitude forests of Western North America. In: M. Beniston & J. L. Innes (eds.): The impact of climate variability in forests. Heidelberg, 191-208.
- Pielke, R. A. & P. L. Vidale, 1995. The boreal forest and the polar front. Journal of Geophysical Research 100 (D 12), 25.755-25.758.
- Rees, G., Brown, I., Mikkola, K., Virtanen, T. & B. Werkman 2002. How can the dynamics of the tundra-taiga boundary be remotely monitored? Ambio Special Report 12, 56-62.
- Resler, L. M., Butler, D. R. & G. P. Malanson 2005. Topographic shelter and conifers establishment and mortality in an alpine environment, Glacier National Park, Montana. Physical Geography 26, 112-125
- Resler, L. M. 2006. Geomorphic controls of spatial pattern and process at alpine treeline. The Professional Geographer 58, 124-138.
- Rouse, W. R. 1984. Microclimate of arctic tree line. 2. Soil microclimate of tundra and forest. Water Resources Research 20 (1), 67-73.
- Rundel, P. W., Meinzer, F. C. & A. P. Smith 1994. Tropical alpine ecology: progress and priorities. In: P. W. Rundel, A. P. Smith, & F. C. Meinzer (eds.): Tropical alpine environments. Plant form and function, Cambridge, 355-363.

- Sala, O. E., Chapin III, F. S., Armesto, J. J., Berlow, E., Bloomfield, J., Dirzo, R., Huber-Sanwald, E., Huenneke, L. F., Jackson, R. B., Kinzig, A., Leemans, R., Lodge, D. M., Mooney, H. A., Osterheld, M., Poff, N. L., Sykes, M., Walker, B. H., Walker, M. & D. Wall 2000. Global biodiversity scenarios for the year 2100. Science 287, 1770-1774.
- Scott, P. A., Hansell, R. I. C. & D. C. F. Fayle 1987. Establishment of white spruce populations and responses to climate change at the treeline, Churchill, Manitoba, Canada. Arctic and Alpine Research 19, 45-51.
- Seki, T., Kajimoto, T., Sugita, H., Daimaru, H., Ikeda, S. & T. Okamoto 2005. Mechanical damage on Abies mariesii trees buried below the snowpack. Arctic, Antarctic, and Alpine Research 37, 34-40.
- Seppälä., M. 2004. Wind as a geomorphic agent in cold climates. Cambridge University Press, Cambridge.
- Shi, P., Körner, C. & G. Hoch 2006. End of season carbon supply status of woody species near treeline in western China. Basic and Applied Ecology 7, 370-377.
- Sjögersten, S. & P. A. Wookey 2005. The role of organic matter quality and physical environment for nitrogen mineralization at the forest-tundra ecotone in Fennoscandia. Arctic, Antarctic, and Alpine Research 37, 118-126.
- Skre, O. 1988. Frost resistance in forest trees: a literature survey. Meddelser fra Norsk Institutt for Skogforskning 40.
- Skre, O., Baxter, R., Crawford, R. M. M., Callaghan, T. V. & A. Fedorkov 2002. How will the taiga-tundra interface respond to climate change. Ambio Special Report 12, 37-46.
- Slatyer, R. O. & I. R. Noble 1992. Dynamics of montane treelines. In: A. Hansen & F. Di Castri (eds.): Landscape boundaries: consquences for biotic ddiversity and ecological flows. Ecological Studies 92, 346-359.

- Smith, W. K., Germino, M. J., Hancock, T. E. & D. M. Johnson 2003. Another perspective on altitudinal limits of alpine timberlines. Tree Physiology 23, 1101-1112.
- Stockton, C. W. 1984. An alternative hypothesis to direct CO₂ fertilization as a cause of increased tree growth during 1850-1980 in central Nevada. Preliminary report, Laboratory of Tree Ring Research, University of Arizona, Tucson.
- Stevens, G. C. & J. F. Fox 1991. The causes of treeline. Annual Review of Ecological Systems 22, 177-191.
- Stugren, B. & J. Popovici 1991. Ökologie in Siebenbürgen. In: H. Heltmann (ed.): Naturwissenschaftliche Forschungen über Siebenbürgen, Köln, Weimar, Wien, 227-244.
- Stützer, A. 2000. Die Wald- und Baumgrenze der Saualpe: Ein Vergleich alter und neuer Bilder. Forstwissenschaftliches Centralblatt 119, 20-31.
- Sveinbjörnsson, B., Kauhanen, H. & O. Nordell 1996. Treeline ecology of mountain birch in the Torneträsk area. Ecological Bulletins 45, 65-70.
- Szeicz, J. M. & G. M. MacDonald 1995. Recent white spruce dynamics at the subarctic alpine treeline in north-western Canada. Journal of Ecology 83, 873-885.
- Tasanen, T., Norokorpi, Y., Sepponen, O. & V. Juntunen 1998. Monitoring timberline dynamics in northern Lapland. In: T. Tasanen (ed.): Research and management of the northern timberline region. Proceedings of the Gustav Sirén Symposium. Wilderness Center Inari, September 4.-5., 1997. The Finnish Forest Research Institute, Research Papers 677, 75-86.
- Tolmachev, A. I. 1970. Die Erforschung einer entfernten Waldinsel in der Großlandtundra. Colloquium Geographicum 12, 98-103.
- Tranquillini, W. 1979. Physiological ecology of the alpine timberline. Ecological Studies 31.

- Troll, C. 1973. The upper timberlines in different climatic zones. Arctic and Alpine Research 5, 3-18.
- Turner, H. & A. Streule 1983. Wurzelwachstum und Sprossentwicklung junger Koniferen im Klimastress der alpinen Waldgrenze, mit Berücksichtigung von Mikroklima, Photosysnthese und Stoffproduktion. In: Böhm, W., Kutschera, L., Lichtenegger, E. (eds), Wurzelökologie und ihre Nutzanwendung, Internationales Syposium Gumpenstein 1982, Bundesanstalt Gumpenstein, Irdning, 617-635.
- Turner, M. G. 1989. Landscape ecology: The effect of pattern on process. Annual Review of Ecology and Systematics 10, 171-197.
- Vallé, S. & S. Payette 2004. Contrasted growth of Black spruce (Picea mariana) forest trees at treeline associated with climate change over the last 400 years. Arctic, Antarctic, and Alpine Research 36, 400-406.
- Villalba, R., Boninsegna, J. A., Veblen, T. T., Schmelter, A. & S. Rubulis, S. 1997. Recent trends in tree-ring records from high elevation sites in the Andes of northern Patagonia. In: F. H. Dias, M. Beniston, & R. S. Bradley (eds.): Climatic change at high elevation sites 193-222. Dordrecht.
- Vlassova, T. K. 2002. Human impacts on the tundra-taiga zone dynamics: The case of the Russian Lesotundra. Ambio Special Report 12, 30-36.
- Walker, M. D., Walker, D. A., Welker, J. M., Arft, A. M., Bardsley, T., Brooks, P. D., Fahnestock, J. T., Seastedt, T. T. & P. L. Turner 1999. Long-term experimental manipulation in winter snow regime and summer temperature in arctic and alpine tundra. Hydrological Processes 13, 2315-2330.
- Walsh, S., Malanson, G. P. & D. R. Butler 1992. Alpine treeline in Glacier National Park, Montana. In: D. Janelle (ed.): Geographical Snapshots of North America. Commemorating the 24th Congress of

- the International Geographical Union and Assembly, 167-171.
- Walsh, S. J., Butler, D. R., Allen, T. R. & G. P. Malanson 1994. Influence of snow pattern and snow avalanches on the alpine treeline ecotone. Journal of Vegetation Science 5, 657-672.
- Wardle, P. 1974. Alpine timberlines. In: J. D. Ives & R. G. Barry (eds.): Arctic and alpine environments 371-402, Methuen, London.
- Wardle, P. & M. C. Coleman 1992. Evidence for rising upper limits of four native New Zealand forest trees. New Zealand Journal of Botany 30, 303-314.
- Wegener, A. 1923. Das Wesen der Baumgrenze. Meteorologische Zeitschrift, 371-372.
- Weih, M. 2000. Growth of mountain birch seedlings in early successional patches: A year-round perspective. Plant Biology 23, 428-436.
- Wilson, C., Grace, J., Allen, S. & F. Slack 1987. Temperature and stature: a study of temperatures in montane vegetation. Functional Ecology 1, 405-413.
- Wolf, A., Callaghan, T. V. & K. Larson (2007). Future changes in vegetation and ecosystem function of the Barents region. Climate Change, accepted for publication.
- Woodward, A. 1998. Relationship among environmental variables and distribution of the species at high elevation in the Olympic Mountains. Northwest Science 72, 10-22.